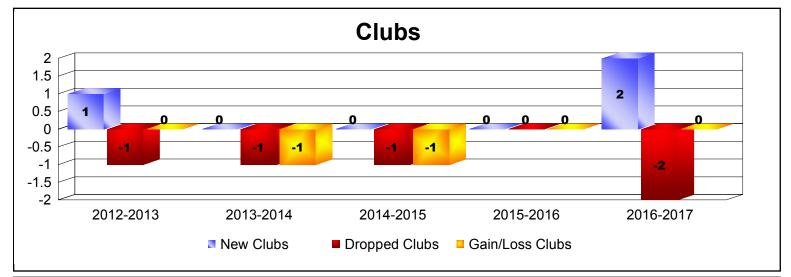
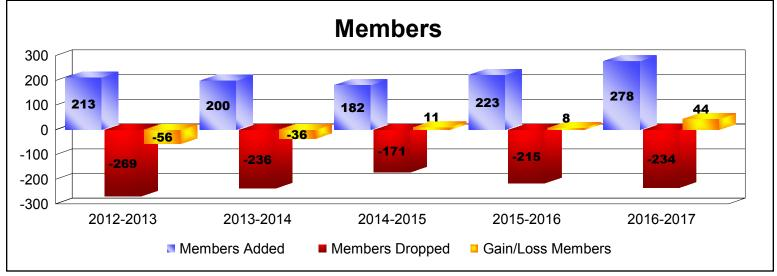
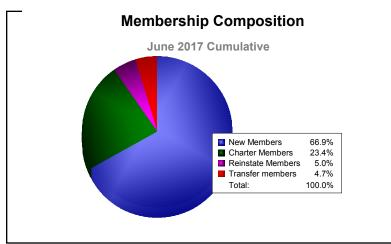
District 19 C

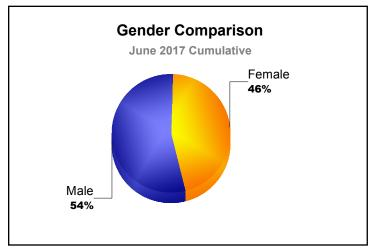
As of June 2017 Cumulative

Year	New Clubs	Dropped Clubs	Gain/ Loss Clubs	New Members	Charter Members	Reinstate Members	Transfer Members	Total Member Added	Total Members Dropped	Gain/ Loss Members
2012-2013	1	-1	0	164	24	13	12	213	-269	-56
2013-2014	0	-1	-1	164	6	14	16	200	-236	-36
2014-2015	0	-1	-1	156	1	9	16	182	-171	11
2015-2016	0	0	0	194	2	12	15	223	-215	8
2016-2017	2	-2	0	186	65	14	13	278	-234	44
Average	1	-1	0	173	20	12	14	219	-225	-6









MBR0065 Page 1 of 1 7/21/2017 12:48:29PM